

The Catalog Class

Moodle integrated Shop structure documentation

the Shop catalog is a container for managing products sets and bundles, arranged into categories.

Several instances may be used in a master/slave configuration to override some product definitions when required f.e. for feeding different languages in distinct countries, or changing public prices for some delivery regions.

A catalog can be:

1. standalone
2. master, by which it will accept some slaves
3. slave, attached to a master catalog, and used to override locally some product information

Sales service

Catalog management

Name:	Description:	Categories	Items	Controls
Catalogue de vente de formations Sumatra Conseil	Catalogue par défaut pour la commercialisation des cours Sumatra Conseil	13	48	
Catalogue esclave test	slave test	0	0	
catalogue maitre	master test	0	0	

[New catalog](#)

Standalone catalog

This is the most common case for simple sales in a single country / territory.

Master catalog





The master catalog holds the primary category and product definitions. This master definition will preset all the slaves attached to it.

Slave catalog

A slave catalog will be used to override when required some product definitions of the master catalog. there will be no provision to create new products inside, but only redefine some external aspects of the original copy in the master. Product identity and technical parameters will remain identical. Only front office and commercial attributes may be overridden such as price, attached documents, descriptions, etc.

A shop can be assigned to a slave catalog. In that case, the shop will present the master products, overridden by the 'in the way' slave definitions.

Deleting a slave catalog will NOT affect the master catalog. Conversely, deleting a product in a master catalog will remove any slave override attached to it.

Catalogue maître test	master test	0	0	 
↳ Catalogue esclave test	slave test		0	 

Catalog properties











- **Name** : Catalog internal (back-office) name.
- **Description** : Catalog internal (back-office) description.
- **EULAs/sales conditions** : Catalog level EULAs will be presented first and will be appendend with product specific EULAs
- **Country code list** : You can restrict the country choice list by giving the list of official country codes to use.
- **Bill footer** : Le texte de votre choix pour le pied de page de chaque facture du catalogue.

Edit catalogue

Name:*











Catalogue esclave test

Description:*

slave test











Sales conditions:

Esclave test

Country codes list

Bill footer

☒ Standalone catalog ☐ Master catalog ☐ Linked to

master test catalog ▼

There are required fields in this form marked *.

Save changes

Cancel

[Back to the Moodle Shop structure summary](#) - [Back to Local Shop component](#) - [Configuration and implementation of a commercial offer](#) - [back to catalogue](#)

From:

<https://docsen.activeprolearn.com/> - Moodle ActiveProLearn Documentation

Permanent link:

<https://docsen.activeprolearn.com/doku.php?id=local:shop:structure:classes:catalog&rev=1510749723>

Last update: **2024/04/04 15:50**

